AJAB

Strip intercropping system of chickpea, lentil and arugula crop as a promising option in spate irrigated area of Punjab, Pakistan

Jawad Amin¹, Khuram Mubeen^{1*}, Matlob Ahmad², Mudassir Aziz¹, Muhammad Arif³

¹Department of Agronomy, MNS University of Agriculture, Multan, Pakistan

²Ghazi University, Dera Ghazi Khan, Pakistan

³Department of Soil and Environmental Sciences, MNS University of Agriculture, Multan, Pakistan

Received: January 30, 2019 Accepted: April 23, 2019 Published: June 30,, 2019

*Corresponding author email: khuram.mubeen@mnsuam.edu.pk

Abstract

Studies were conducted to examine the effect of legumes and oilseed crop strips on inter-cropping properties and yield related parameters during the Rabi season 2017-18 at three selected locations in Mithawan Hill Torrent (spate) irrigated fields of Dera Ghazi Khan Punjab- Pakistan. The experiment was laid out in Randomized Complete Block Design (RCBD) having three replications. The sole strips of chickpea, arugula (locally called taramira), lentil were evaluated. Chickpea-arugula alternate strip, chickpea-lentil alternate strip, arugula-lentil alternate strip and chickpea-arugula- lentil alternate strip in combination were also investigated. Data was analyzed through ANOVA technique and differences among the treatments were tested using HSD Tukey's test. The obtained results shows that the Land Equivalent Ratio (LER) of sole chickpea was 0.97 and LER of strip intercropping was 1.79 which shows distinct advantage of strip intercropping. Relative Crowding Coefficient (RCC) value for chickpea, arugula and lentil were 25, 9.44 and 0.1, respectively when compared with the sole strip cropping. It shows that intercropping of chickpea and arugula were effective. Chickpea and arugula strip inter crop resulted in better LER and RCC with reasonable yield of both crops under the spate irrigated conditions of Mithawan hill torrent command area Dera Ghazi Khan Punjab (Pakistan). Area time equivalent ratio could not bring significant differences among the strip inter cropping treatments. Lentil could not succeed in strip inter cropping in spate irrigated situations of Mithawan hill torrent. The obtained results recorded maximum 1000 seed weight of chickpea (144.80 g) and arugula (4.72 g); seed yield of chickpea (800.16 kg ha⁻¹), arugula (433.14 kg ha⁻¹) ¹), respectively when both crops were grown in the form of separate sole strip. Hence for achieving maximum yield, the farmers of spate irrigated area of Mithawan hill torrent area should sow chickpea or arugula as a sole strip.

Keywords: Arugula, Chickpea, Inter cropping, Lentil, Mithawan hill torrent, Spate irrigated area, Strip cropping, Yield

How to cite this:

Amin J, Mubeen K, Ahmad M, Aziz M and Arif M, 2019. Strip intercropping system of chickpea, lentil and arugula crop as a promising option in spate irrigated area of Punjab Pakistan. Asian J. Agric. Biol. 7(2):224-233.

This is an Open Access article distributed under the terms of the Creative Commons Attribution 3.0 License. (https://creativecommons.org/licenses/by/3.0), which permits unrestricted use, distribution, and reproduction in any medium, provided the original work is properly cited.



Introduction

A spate irrigation system use seasonal floods which is the second largest source of irrigation water from hill torrent after canal water in Pakistan (Ahmad et al., 2016). At sowing time variation in the rain fall may affect spate irrigation (Javed et al., 2007). A major portion of land of about 13.25 million hector, out of which hilly areas are 6.35 million ha and plains 6.9 million ha however, in spate irrigation annually cultivated land is 0.72 to 2.0 million ha, which marks about 9% of the total irrigated area of Pakistan in a year (Mirjat et al., 2011). The techniques used to conserve agriculture resources are zero tillage, crop cover, crop residue cover, site specific nutrient management, laser land leveler, crop rotation, integrated farming system, rain water harvesting, off season tillage and ploughing, contour farming and strip intercropping etc.

Cultivation of two or more crops on the same piece of land (Sarkar et al, 2000), at the same time in an organized manner for development of some or all the plant part (Elemo et al., 1990) is called intercropping. It is carried out in many parts of the world due to its relative advantages including higher stability of yield, higher efficiency of land and labor use (Klindt et al., 2007). In developing countries intercropping may have positive effect on the future food problems (Egbe, 2005). Most of the advantages of intercropping are obtained by application of legume species (Manjith et al., 2009).

Intercropping of oilseed crops with legumes can promote resource use efficiency compared to mono culture and improve the yield (Singh et al, 2010). It is performed in low input and low fertile soils of tropic regions (Sabaghpour et al., 2005). Among the crops, legumes have great ability in adaptation to cultivation pattern and can improve production capacity (Banik et al., 2006; Mahfouz and Migawer, 2004). Nazir et al., 1988 stated that intercropping of lentil (Lens culinaris), Sarson (Brassica napus) and chickpea (Cicer arietinum) decrease the yield of wheat over wheat cultivated in non-irrigated conditions. Henriet et al., (1997) explored that in Sudan savannah of Nigeria intercropping was the pre dominant system with millet, cowpea, sorghum, groundnut and millet. Legumes improve the nitrogen in the soil and enhance crop yield.

Chickpea (*Cicer arietinum* L.) and rapeseed (*Brassica napus* L.) are grown in single plus in mix cropping because of their different morphology, growth time

and climatic requirements. Growing of mustard as an intercrop in chickpea is a common practice. If recommended ratio of chickpea with oilseeds like rapeseed-mustard for an area is adopted then farmers could utilize useful and available resources more efficiently and effectively on sustainable basis. In intercropping, production is commonly maximum than in alone cropping system (Lithourgidis et al., 2007; Dahmardeh et al., 2009).

The advantage of yield in intercropping mainly depend on the use of resources such as light, water and nutrients than alone crop (Liu et al., 2006). Nitrogen uptake increases upto 50 to 59% in intercropping of wheat-maize while in wheat-soybean increase in nitrogen is 19 to 23% (Zhang and Li, 2003). Barillot et al., (2014) found remarkably increased radiation productivity in intercropping of pea and wheat than that of sole crop of wheat. Eskandari and Ghanbari, 2011 evaluated intercropping effect of faba bean and wheat and explained better resource use on intercropping in terms of light capture, water and nutrient uptake in contrast to alone crop.

With the help of LER, the relationship between two crops, ability to use land and total production of intercropping system can be measured (Rashid et al., 2002). LER is commonly used to calculate the efficiency of land which is used in intercropping (Seran and Brintha, 2009). Studies on the effect of legumes and oilseeds grown in the form of alternate strip inter crops for effect on yield in spate irrigated areas are currently lacking worldwide. Hence the proposed study was designed to find out most viable feasible strip inter cropping and its impact on yield of chickpea, arugula (taramira), lentil in spate irrigated lands of Punjab (Pakistan).

Material and Methods

The experiment was laid in the Rabi season 2017-18 at three selected locations in Mithawan Hill Torrent spate irrigated fields of Dera Ghazi Khan that lies between latitude 29.731° N to 29.862°N and longitude 70.314°E to 70.487° E with altitude of about 2107 m above mean sea level. The experiment was carried out in RCBD with three replications.

Seed rate for lentil, chickpea and arugula (taramira) crops was 20, 90 and 5 kg ha⁻¹ respectively. Seeds of lentil, chickpea and arugula (taramira) were line sown using seed drill, on October 08, 2017. The net plot size was 44 m×5.45 m. Lentil rows were kept 30 cm, chickpea 45 cm apart with spacing of plants at 23 cm

whereas arugula (taramira) having space between rows 45 cm with plants within row spaced at 15 cm. Urea, Diammonium phosphate and Sulphate of potash fertilizers were applied at the sowing time @ 17 kg Urea and 50 kg each of DAP and SOP per acre, respectively. Conserved soil moisture through rainfall received before and during the growing season was the only source of water available for crops to grow till maturity. All the other agronomic measures were kept regular and same for all the treatments.

Following treatments were applied in the experiment S_1 : Chickpea strip

S2: Arugula (Taramira) strip

S₃: Lentil strip

S4: Chickpea + Arugula (Taramira) alternate strip

S₅: Chickpea + Lentil alternate strip

S₆: Arugula (Taramira) + Lentil alternate strip

S₇: Chickpea+ Arugula (Taramira) + Lentil alternate strip

During the course of study following parameters were recorded.

Land equivalent ratio

LER was calculated to study intercropping competition and yield advantages in intercropping compared with sole cropping.

LER = LER (chickpea) + LER (intercrop)

Where,

LER (chickpea) = Intercropped yield of chickpeaSole crop yield of chickpea

LER (intercrop) = Intercropped yield of chickpea, arugula (taramira) and lentil

sole crop yield of chickpea, arugula (taramira) and lentil

Relative crowding Co-efficient (RCC)

RCC plays a significant role in measuring the competition effect and benefits in intercropping. Relative crowding co-efficient (k) was measured by following formula (De Wit, 1960).

$$K_{ab} = \underbrace{\begin{array}{c} Y_{ab} \ Z_{ba} \\ \hline Y_{aa} - Y_{ab} - Z_{ab} \end{array}}_{Aa-Y_{ab}}$$

Where,

 K_{ab} = Relative crowding co-efficient for species a in polyculture with species b

 Y_{ab} = Intercrop yield of crop "a" in polyculture with species b

Y_{aa}= Pure stand yield of crop "a"

 Y_{bb} = Pure stand yield of crop "b"

 Y_{ba} = Intercrop yield of crop "b" in polyculture with species a;

 Z_{ab} = ratio (%) of species a to species b in polyculture Z_{ba} = ratio (%) of species b to species a in polyculture

1. Area-Time equivalent ratio (ATER)

The Hiebsch (1980) introduced to measure time period of the crop remained on land from planting to the harvest. This method is known as ATER. The formula used to calculate the ATER was

ATER = ATER (chickpea) + ATER (intercrop) Where

ATER (Chickpea) = LER (chickpea) x Time taken by chickpea crop

Duration of inter crops in days

ATER (Intercrop) = LER (intercrop) x Time taken by intercrop crop

Duration of inter crops in days

2. 1000 seed weight (g)

From each treatment samples of seeds were taken. 1000 seeds were calculated and weighed on an electric balance and average was calculated.

3. Total dry biomass yield (kg ha⁻¹)

After drying and before threshing, entire above ground plant biomass per plot was weighed and converted into kg ha⁻¹.

4. Seed yield $(kg ha^{-1})$

The harvested samples of chickpea, arugula (taramira) and lentil were sun dried and threshed manually. Seeds per plot were weighed and changed into kg ha⁻¹.

5. Harvest index (%)

It was noted for each plot for chickpea and arugula by applying the formula:

$$HI \% = \frac{\text{Economic yield (seed yield)}}{\text{Total Dry Biomass Yield (seed + straw)}} \times 100$$

Asian J Agric & Biol. 2019;7(2):224-233. 226

Experimental layout

Resource Conservation through Strip Cropping of Chickpea, Taramira and Lentil in Spate Irrigate Area

Rest	Resource Conservation through Surp Cropping of Chickpea, Taranina and Lenth in Spate ingate Area												
R1	Chickpea	Sub	Taramira	Sub	Lentil	Sub	Chickpea	Sub	Chickpea	Sub	Taramira	Sub	Chickpea+
	Sole Strip	path	(Arugula)	path	Sole	Path	and Lentil	path	and	path	(Arugula)	Path	Taramira
			Sole Strip		strip		Strip		Taramira		and		(Arugula)+
			_						(Arugula)		Lentil		Lentil Strip
									Strip		Strip		
	Path												
R2	Chickpea	Sub	Taramira	Sub	Lentil	Sub	Chickpea	Sub	Chickpea	Sub	Taramira	Sub	Chickpea+
	Sole Strip	path	(Arugula)	path	Sole	Path	and Lentil	path	and	path	(Arugula)	Path	Taramira
			Sole Strip		Strip		Strip		Taramira		and Lentil		(Arugula)+
									(Arugula)		Strip		Lentil Strip
									strip				
	Path												
R3	Chickpea	Sub	Taramira	Sub	Lentil	Sub	Chickpea	Sub	Chickpea	Sub	Taramira	Sub	Chickpea+
	Sole Strip	path	(Arugula)	path	Sole	Path	and Lentil	path	and	path	(Arugula)	Path	Taramira
	_		Sole Strip		Strip		Strip		Taramira		and lentil		(Arugula)+
									(Arugula)		Strip		Lentil Strip
									Strip				

Design: Randomized Complete Block Design **Replications:** Three **Net Plot Size:** 44 m x 5.45 m

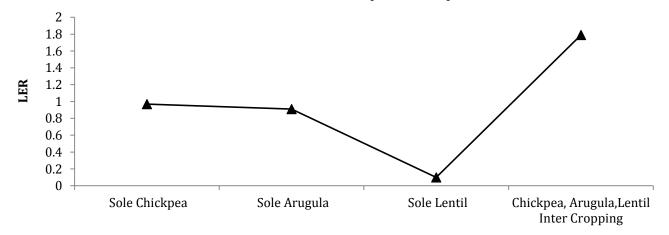
Results and Discussion

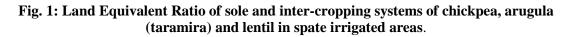
The results from three locations could not vary significantly, hence the pooled data has been discussed.

Strip inter cropping component

The LER value obtained from the intercropping of three crops under test (i.e. chickpea, taramira and lentil) was 1.79 and in the sole strip inter cropping of chickpea, the LER value obtained was 0.97. It indicates that the yield obtained in intercropping

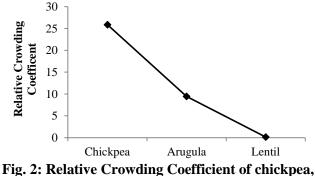
chickpea with lentil and Arugula (taramira) resulted an overall increase in benefit of 1.79 % than the sole strip inter cropping of chickpea, arugula (taramira) or lentil (Lithourgidis et al., 2007; Dahmardeh et al., 2009) (Fig.1). Higher LER in intercropping treatments could be owing to improved land use (Banik, 1996 and Dhaka et al., 2014). It can be due to improved use of resources like light, water, nutrients and land etc (Banik et al., 2006 and Shehata et al., 2007). Khatun et al., (2012) also showed highest land equivalent ratio (1.719) in wheat and cowpea intercropping. The probable reason could be that in sole cropping low LER produced low yield than that from intercropping. Wasaya et al., (2013) reported greater LER (1.78) in wheat-fenugreek intercropping. Higher LER in chickpea-fennel intercropping as compared to sole crop was also reported (Awasthi et al., 2011).





Relative crowding co-efficient (RCC) play a significant role in determining the competition effect and advantage in intercropping. The RCC obtained for chickpea, arugula (taramira) and lentil was 25, 9.44 and 0.13, respectively (Fig. 2). Previous work also demonstrates higher RCC in intercropping setup than sole cropping system (Tanwar et al., 2011). The component crop with higher "K" value dominates and that with low "K" value is dominated. The expected reason could be that chickpea and arugula grow well together in intercropping system than with alternate strip-cropping of lentil. RCC indicated intercrop as dominant species in a crop mixture situation (Ahlawat et al., 2005). Jabbar et al., (2009) outcomes are guite in agreement and explained ricebean, cowpea and pigeonpea intercrops appeared to be dominant as they had higher values for "K"

To measure the time of component crop in inter cropping, the ATER was determined. The ATER produce more accurate yield advantages of inter crop than the sole crop. It consider the variations in the time taken by the component crop in an inter-cropping system. In present study, the value of area time equivalent ratio for all the treatments was calculated and found to be similar as for LER in the intercropping system. Though the harvesting time of chickpea and lentil could not differ significantly but it varied from arugula (taramira) crop which was harvested few days earlier than chickpea and lentil however this could not bring significant difference. Furthermore the similar values of ATER to LER could be attributed to same time of plantation in strip inter-crops of three crops under test i.e. chickpea, arugula (taramira) and lentil.



arugula (taramira) and lentil strip inter-cropping systems in spate irrigated areas.

Yield components

Chickpea

Chickpea based strip intercrops resulted in significant

(V) Asian J Agric & Biol. 2019;7(2):224-233. 228

differences among all the treatments employed for 1000 seed weight, total dry biomass yield and seed yield. The higher 1000 seed weight (144.80 g), maximum total dry biomass yield (3181.40 kg ha⁻¹), higher seed yield (800.16 kg ha⁻¹) and statistically highest harvest index (31.25%) for chickpea was calculated in the plots where chickpea was grown as a sole crop. The obtained results are contradictory to the findings of Lesoing and Francis (1999) who observed increase in seed weight in the edge rows of maize grown in strip cropping with soybeans. The similar results have also been reported by Ancha and Ahlawat (1990), who stated that the harvest index of sole pigeon pea was higher than pigeon pea and mung bean inter cropping.

The lowest total dry biomass yield (2559.10 kg ha⁻¹), statistically low seed yield (771.25 kg ha⁻¹) and significantly minimum harvest index (24.22%) of chickpea was noticed in plots where all the three crops under study i.e. chickpea, arugula (taramira) and lentil were grown in alternate strips (Table 1). It might be due to high competition among crop plants under study for light, water and nutrients. While the alternate strip of chickpea- arugula (taramira) or chickpea-lentil were intermediate for their effects on seed yield. The results obtained by Głowacka (2010) who stated decrease in the yield of spring wheat, maize and common bean in strip cropping are in consonance with our findings. The results obtained are contrary to the findings of Głowacka (2011) who stated that yield of maize, wheat and bean may be higher in strip cropping as compared to single-species crops. Use of cover crops (living mulch) in Norwegian spring cereal production system significantly improved grain yield by 16-22% (Brandsæter et al., 2012). The average yield of chickpea in spate irrigated system Mithawan hill torrent was 575.6 kg ha⁻¹ (GOP, 2003) and 1991 kg ha⁻¹ as reported by Ahmad et al., 2016. They further reported minimum seed yield for gram to be 618 kg ha⁻¹. The chickpea yield obtained in the study is significantly greater than the minimum reported. Furthermore, the relatively lower seed yield than the current reported average as given by Ahmad et al., 2016 is understandable because year 2017 was dry year with less rain received in the Mithawan hill torrent at study sites. Groundnut intercropped with cereals produced low pod yield due to lower groundnut plant density in intercropping system and presence of competition between the species (Trenbath, 1976).

1000 seed weight (g)	Total Dry Biomass Yield (kg ha ⁻¹)	Seed yield (kg ha ⁻¹)	Harvest index (%)
144.80 A	3181.40 A	800.16 A	31.25 A
133.27 B	2869.80B	787.73 B	28.76 B
127.00 B	2741.20C	779.02 C	27.14 C
116.27 C	2559.10D	771.25 D	24.22 D
0.9683	100.19	5.2694	0.9388
	weight (g) 144.80 A 133.27 B 127.00 B 116.27 C	weight (g) Biomass Yield (kg ha ⁻¹) 144.80 A 3181.40 A 133.27 B 2869.80B 127.00 B 2741.20C 116.27 C 2559.10D	weight (g) Biomass Yield (kg ha ⁻¹) yield (kg ha ⁻¹) 144.80 A 3181.40 A 800.16 A 133.27 B 2869.80B 787.73 B 127.00 B 2741.20C 779.02 C 116.27 C 2559.10D 771.25 D

 Table 1: Effect of chickpea based strip intercrops on Yield attributes of chickpea

Means followed by same letters do not differ significantly at P=0.05

Arugula (Taramira)

Arugula (Taramira) based strip intercrops resulted in significant differences among the treatments employed. The results showed that the highest weight (4.72 g) of 1000 seeds of arugula (taramira), yield of seed was maximum (433.14 kg ha⁻¹) and harvest index was significantly higher (23.35 %) in those plots where the arugula (taramira) plants were grown as the alone strip. The statistically lowest seed index (4.50 g), seed yield (375.23 kg ha⁻¹) and lowest harvest index (20.27 %) was observed in the alternate strip of three crops viz chickpea- arugula (taramira)-lentil (Table 2). Alternate strip of arugula (taramira)-lentil also resulted in statistically lowest 1000 seed weight. Results of Lesoing and Francis (1999) i.e. higher weight of seed in edge rows of maize grown in strip cropping with soybean are contradictory to our findings. This can be attributed to differences in species used for inter-cropping. The results obtained are same to the results of Giri et al., (1980) who reported that intercropping of fast growing pearl millet reduced the growth or seed yield of pigeon pea. Similar results have also been reported by Ancha and Ahlawat (1990) who stated that harvest index of mung bean and pigeon pea intercropping system is low than the sole pigeon pea. Intercropping of brassica campestris var. toria could not perform well as compared to pea (Subedi, 1997).

Arugula (Taramira) based strip intercrops resulted in non-significant differences among all the treatments applied for total dry biomass yield. The results obtained by Lesoing and Francis, 1999 favor this outcome who stated that the results of strip cropping on the yield of maize are undetermined.

Lack of competition with companion crop, more uniform conditions in the habitat with more number of plants explains why sole crop yield of chickpea and arugula is higher than in intercrops (Grime, 1977).

Table 2: Effect of Arugula (Taramira) based strip									
intercrops	on	Yield	attributes	of	Arugula				
(Taramira)									

(Taramira)						
Treatments	1000 seed weight (g)	Seed yield (kg ha ⁻¹)	Total Dry Biomass Yield (Kg ha ⁻¹)	Harvest index (%)		
Arugula (Taramira) strip	4.72 A	433.14 A	1854.70 ns	23.35 A		
Chickpea + Arugula (Taramira) alternate strips	4.66 AB	414.36 B	1851.3 0	22.53 B		
Arugula (Taramira) + Lentil alternate strips	4.59 BC	395.46 C	1851.1 0	21.37 C		
Chickpea+ Arugula (Taramira) + Lentil alternate strips	4.50 C	375.23 D	1838.4 0	20.27 D		
Tukey's HSD value	0.1073	5.9414	50.523	0.6916		

Means followed by same letters do not differ significantly at P=0.

Higher 1000 seed weight in sole cropping systems compared to intercropping systems can be attributed to lesser resources competition (Shehata et al., 2007). It appears that higher grain and total dry biomass yield increased in connection with increased number of pods per plant in sole chickpea (Torkaman et al., 2018) helping improved growth in sole cropping than intercropping systems (Wahua, 1983). Likewise Getachew et al. (2006) reported lower biological yield

of faba bean in intercropping with barley than sole crop owing to more competition between species. Abundant solar radiation interception in sole cropping (Stirling et al., 1990) also would have favored more photosynthates accumulation in seeds resulting in higher seed weight and seed yield in chickpea and arugula.

Lentil

Significant differences were observed in lentil based strip intercropping. However, the overall seed yield per plant obtained was almost negligible. The results showed that higher yield of seed per plant (0.17 g) was produced from the strip where lentil plants were grown as a sole crop. The yield was statistically lowest (0.147 g) in the alternate strip of chickpea- arugula (taramira)-lentil (Table 3). Poor grain yield of lentil in intercropping with crops like wheat has earlier been reported (Banik et al., 2006). Almost the same result was obtained by Tiwari et al., (1992) who stated that seed and straw yields of Indian mustard was not affected significantly by Indian mustard paired row (30/90 cm) + lentil (2 rows) intercropping. Whereas lentil seed and straw yields were reduced significantly under intercropping system. The reduction in lentil yield was mostly due to reduced population of plant per unit area and lower values of growth parameters (Tiwari et al., 1992). Non availability of water at flowering stage could have significantly hampered the

seed development and might have resulted in significantly reduced assimilates accumulation in seed. Intercrop success bases on relative density of component crops (Ghanbari and Lee, 2003).

Intercropping system of chickpea, arugula (taramira) and lentil may not be the good combination of intercropping most likely due to differences among plant architecture, resource competitiveness and differential response to limited soil moisture available. Among intercropping systems, lentil could not succeed in spate irrigated conditions of Mithawan hill torrent area Dera Ghazi Khan. Hence, total economical yield of sole and intercropped chickpea and arugula has been presented in Figure 3.

 Table 3: Effect of Lentil based strip intercrops on

 Seed Yield per Plant of Lentil

Treatments	Seed Yield per Plant (g)
Lentil strip	0.17 A
Chickpea + Lentil alternate strip	0.16 B
Arugula (Taramira) + Lentil alternate strip	0.15 BC
Chickpea+ Arugula (Taramira) + Lentil alternate strip	0.14 C
Tukey's HSD value	0.0125

Means followed by same letters do not differ significantly at P=0.05

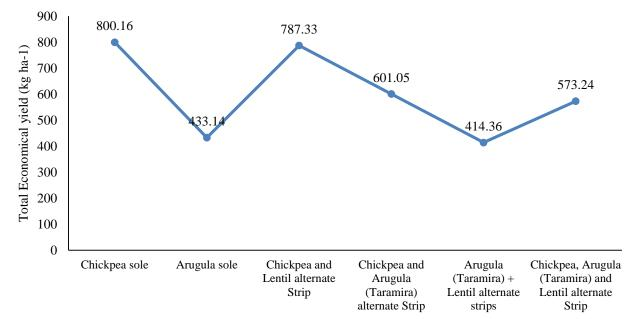


Fig. 3. Total economical yield of chickpea, arugula (taramira) and lentil strip inter-cropping systems in spate irrigated areas.

Conclusion

From the current study it can be concluded that chickpeaarugula (taramira) alternate strip intercropping appeared to be better feasible strip intercropping option giving higher land equivalent ratio and relative crowding coefficient by maximizing resource use efficiencies. It is worth mentioning that lentil could not establish under the agro normals of mithawan spate irrigated systems under low soil moisture regimes therefore could not produce significant yield. Sole strip cropping of chickpea and arugula (taramira) appeared to be better for attaining higher yield than other strip intercropping systems. Therefore, farmers of hill torrent affected area of Mithawan command area Dera Ghazi Khan, Punjab (Pakistan) should adopt sole strip cropping of chickpea or arugula for getting higher crop yield.

Acknowledgment

Authors are thankful to Spate Irrigation Network Pakistan (Flood based livelihoods Network) through Strengthening Participatory Organization (SPO) and IFAD for providing financial support for carrying out this study.

Contribution of Authors

Amin J: Literature Search, Data Collection, Literature Review

Mubeen K: Conceived Idea, Designed Research Methodology

Ahmad M: Data Interpretation

Aziz M: Statistical Analysis

Arif M: Manuscript final reading and approval

Disclaimer: None.

Conflict of Interest: None.

Source of Funding: Spate Irrigation Network Pakistan (Flood-Based Livelihoods Network Foundation Pakistan).

References

Ahmad M, Arshad M, Cheema MJM and Ahmad R, 2016. Comparison of available water resources for irrigation Mithwan Hill Torrent Command Area of Dera Ghazi Khan, Pakistan. Pak J. Agric. Sci. 53, 233-240.

- Ahlawat IPS, Gangaiah B and Singh O, 2005. Production potential of chickpea (*Cicer arietinum*) based intercropping systems under irrigated conditions. Indian J. Agron. 50 (1):27–28 3.
- Ancha S and Alawat IPS, 1990. Growth and yield response of short duration pigeon pea to intercropping with mung bean to sorghum and to phosphate fertilizer. J. Agron. Crop Sci. 165(5): 329-339.
- Awasthi UD, Tripathi AK, Dubey SD and Kumar S, 2011. Effect of row ratio and fertility levels on growth, productivity, competition and economics in chickpea-fennel intercropping system under scarce moisture condition. J. Food Legumes. 24(3): 211–214.
- Banik P, Midya A, Sarkar BK and Ghose SS, 2006. Wheat and chickpea intercropping systems in an additive series experiment: Advantages and weed smothering. Eur. J. Agron. 24: 325-332.
- Banik P, 1996. Evaluation of wheat (*T. aestivum*) and legume intercropping under 1:1 and 2:1 rowreplacement series system. J. Agron. Crop Sci. 176: 289–294.
- Barillot R, Escobar-Gutiérrez AJ, Fournier C, Huynh P and Combes D, 2014. Assessing the effects of architectural variations on light partitioning within virtual wheat-pea mixtures. Ann. Bot. 114 (4): 725-737, https:// doi.org/ 10.1093/aob/mcu099.
- Brandsæter LO, Thomsen MG, Wærnhus K and Fykse H, 2012. Effects of repeated clover under sowing in spring cereals and stubble treatments in autumn on *Elymus repens*, *Sonchus arvensis* and *Cirsium arvense*. Crop Prot. 32: 104–110.
- Dahmardeh M, Ghanbari A, Syasar BS and Ramroudi M, 2009. Effect of intercropping maize with cowpea on green forage yield and quality evaluation. Asian J. Plant Sci. 8: 235-239.
- De Wit CT, 1960. On competition. Versl. Land Bouwk Onderzoek, 66: 1-82.
- Dhaka AK, Kumar S, Pannu RK, Poddar R, Singh B, Dhindwal AS, 2014. Performance of seed crop of prickly sesban or dhaincha (*Sesbania aculeata*) when intercropped with pearlmillet (*Pennisetum glaucum*). Indian J. Agron. 59(1): 70–75.
- Egbe OM, 2005. Evaluation of some agronomic potentials of pigeonpea genotypes for intercropping with maize and sorghum in Southern Guinea Savanna. Ph.D. Thesis,

🕖 Asian J Agric & Biol. 2019;7(2):224-233. 🔰 231

University of Agriculture, Makurdi, Nigeria.

- Elemo KA, Kumar V, Olukosi JO and Ogunbile AO, 1990. Reviews of Research Work on Mixed Cropping in the Nigerian Savannah. Samaru miscellaneous Paper No.127. IAR/ABU, Zaria, Nigeria, 130.
- Eskandari H and Ghanbari A, 2011. Environmental resource consumption in wheat and bean intercropping: Comparison of nutrient uptake and light interception. Notulae Scientia Biologicae. 2: 100-103.
- Getachew A, Ghizaw A and Sinebo W, 2006. Yield performance and land use efficiency of barley and faba bean mixed cropping in Ethiopian high lands. Europ. J. Agron. 25: 202-207.
- Ghanbari BA and Lee HC, 2003. Intercropped wheat and bean as whole crop forage: effect of harvest time on forage yield and quality. Grass Forage Sci. 58: 28-36.
- Giri KK, Yadav MB, Binadae SS and Jondhade SG, 1980. Intercropping study with pigeon pea In: proceeding of international workshop on pigeon pea. Vol II ICRISAT, Hyderabad, India 257-262.
- Głowacka A, 2010. Yielding and yield structure of spring wheat in dependence of different systems of cultivation and tending. Biul. Inst. Hod. Aklim. Roś. 256: 73-80.
- Głowacka A, 2011. The influence of strip intercropping on size and structure of common bean yield at different methods of weed control. Biul. Inst. Hod. Aklim. Roś. 259: 171-178.
- GoP (Government of Pakistan), Pakistan Statistical Year, 2003, Federal Bureau of Pakistan Statistics Division, Govt. of Pakistan.
- Grime JPL, 1977. Evidence for the existence of three primary strategies of plants and its relevance to ecological and evolutionary theory. Am Nat. 111:1169–1174.
- Henriet J, VanEk GA, Blade SF and Singh BB, 1997. Quantitative assessment of traditional cropping systems in the Sudan savanna of Northern Nigeria. 1. Rapid survey of prevalent cropping systems. Samaru: J. Agric. Res. 14: 37-45.
- Hiebsch CK, 1980. Principles of intercropping: Effect of N fertilization and crop duration on equivalency ratios in intercrops versus monoculture comparisons, PhD thesis, North Carolina State University, Raleigh, N. C., USA.
- Jabbar A, Ahmad R, Bhatti IH, Virk Z, Din WU and Khan MM, 2009. Assessment of yield advantages, competitiveness and economic benefits of

diversified direct-seeded upland rice-based intercropping systems under strip geometry of planting. Pak. J. Agric. Sci. 46 (2): 96-101.

- Javed MY, Nadeem M and Javed F, 2007. Pakistan: additional works for the preparation of hill torrent management plan. Technical Assistance Consultant's Report, Irrigation and Power Deptt. Punjab, Islamabad, Pakistan.
- Khatun S, Azad AK and Bala P, 2012. Intercropping with wheat affected crop productivity. Bang. Res. Pub. J. 6: 414-419.
- Klindt AM, Hauggaard-Nielsen H, Weiner J and Steen Jensen E, 2007. Competitive dynamics in two –and three component intercrops. J. Appl. Ecol. 44: 545-551.
- Lesoing GW and Francis CA, 1999. Strip intercropping effects on yield and yield components of corn, grain sorghum, and soybean. Agron. J. 91: 807–813.
- Lithourgidis AS, Dhim KV, Vasilakoglou IB, Dordas CA and Yiakoulaki MD, 2007. Sustainable production of barley and wheat by intercropping common vetch. Agron. Sust. Dev. 27: 95-99.
- Liu JH, Zeng ZH, Jiao LX, Hu YG, Wang Y and Li H, 2006. Intercropping of different silage maize cultivars and alfalfa. Acta. Agron. Sci. 32: 125-130.
- Mahfouz H and Migawer EA, 2004. Effect of inter cropping, weed control treatment and their interaction on yield and its attributes of chickpea and Safflower. Egypt J. Appl. Sci. 19(4): 84-101.
- Manjith KBR, Chidenand M, Mansur PM and Salimath SC, 2009. Influence of different row proportions on yield components and yield of rabi crops under different intercropping systems. Karnataka J. Agric. Sci. 22(5): 1087-1089.
- Mirjat MS, Soomro AG, Mirjat KH, Mirjat MU and Chandio AS, 2011. Potential of hill torrent spate irrigation in the Kohistan Areas of Sindh: A case study. Pak. J. Agric. Eng. Vet. Sci. 27:100-114.
- Nazir MS, Khan HR, Ali G and Ahmad R, 1988. Inter/relay cropping in wheat planted in multi-row strips at uniform plant population. Pak. J. Agric. Res. 9(3): 305-309.
- Rashid A, Ahmad I and Aslam M, 2002. Land Equivalent Ratio as Influenced by Planting Geometry and Legumes intercropping System. Pak. J. Agric. Res. 17: 373-378.
- Sabaghpour SH, Malhotra ERS and Banai T, 2005. Registration of Hashem, Kabuli chickpea. (International Centre for Agricultural Research in

🕖 Asian J Agric & Biol. 2019;7(2):224-233. 🔰 232

the Dry Areas). Indian J. Crop Sci. 45: 2651-2653.

- Sarkar RK, Shit D and Maitra S, 2000. Competition function productivity and economics of chickpea based intercropping systems under rainfed conditions of Bihar plateau. Indian J. Agron. 45(4): 681-688.
- Shehata SM, Safaa AM and Hanan SS, 2007. Improving calcareous soil productivity by integrated effect of intercropping and fertilizer. Res. J. Agric. Biol. Sci. 3(6): 733-739
- Seran TH and Brintha I, 2009. Studies on determining a suitable pattern of capsicum (*Capsicum annum* L.)-vegetable cowpea (*Vigna unguiculata* L.) intercropping. Karnataka J. Agric. Sci. 22: 1153-1154.
- Singh KR, Kumar H and Singh K, 2010. Brassica based intercropping systems - A Review. Agric. Rev. 31 (4): 253 – 266.
- Stirling CM, Williams JH, Black CR and Ong CK, 1990. The effect of timing of shade on development dry matter production and light use efficiency in groundnut (*Arachis hypogea* L.) under field conditions. Aust. J. Agric. Res. 41: 633-644.
- Subedi KD, 1997. Wheat intercropped with tori (*Brassica compestris* var. toria) and Pea (*Pisum sativum*) in subsistence farming system of Nepalese hills. J. Agric. Sci. 128: 283-289.
- Tanwar SPS, Rakadia P, Singh AK, 2011. Effect of row ratio and fertility levels on chickpea (*Cicer*

arietinum) and linseed (*Linum usitatissimum*) intercropping system. Ind. J. Agron. 56(3):217–222.

- Tiwari KP, Tomar RKS, Mishra GL and Raghu JS, 1992. Intercropping of mustard with gram and lentil. J. Oilseeds Res. 9 (2): 248–252.
- Torkaman M, Mirshekar B, Farahvash F, Yarnia M and Jafari AA, 2018. Effect of sowing date and different intercropping patterns on yield and yield components of rapeseed (*Brassica napus* L.) and chickpea (*Cicer arietinum* L.). Legume Res. 578-583. DOI 10.18805/LR-394
- Trenbath BR, 1976. Plant interactions in mixed crop communities. In: Papendick, R.I., Sanchez, P.A., Triplett, G.B. (Eds.), Multiple Cropping, vol. 27. Am Soc. Agron. 129–169 (special publication).
- Wahua TAT, 1983. Nutrient uptake by intercropped maize and cowpea and a concept of nutrient supplementation index (NSI). Exp. Agric. 19: 263-275.
- Wasaya A, Ahmad R, Hassan FU, Ansar M, Manaf A and Sher A, 2013. Enhancing crop productivity through wheat (*Triticum aestivum* L.) - fenugreek intercropping system. J. Anim. Plant Sci. 23(1): 210-215.
- Zhang F and Li L, 2003. Using competitive and facilitative interactions in intercropping systems enhances crop productivity and nutrient use efficiency. Plant Soil. 248: 305-312.